creating what's next

New UX Process Overview







New Process, YAY, but, what was the old Consulting Process?





Where does our Experience come from?

- 20 Years of Serving Municipalities
- Over 600 Websites Developed

Old Process – Was it really wrong?

Nope, it worked GREAT for over 19 years!

> BUT...



Everything Changes...





A little bit of History...

- 1900 Age of Manufacturing
- 1960 Age of Distribution
- > 1990 Age of (Digital) Information
- ➤ 2010 Age of the Customer



Vision CMS is Constantly Evolving

> With our SaaS Platform, Vision releases enhancements and fixes every month...



It's all about having Happy Customers!

Who are our customers?

- Municipalities Stakeholders & Content Editors
- > Everyone who uses the websites we produce

Are we Taking into Consideration all of our Customers?

Satisfy Business Rules



Satisfy Website Editor's Needs



Satisfy Public Visitors



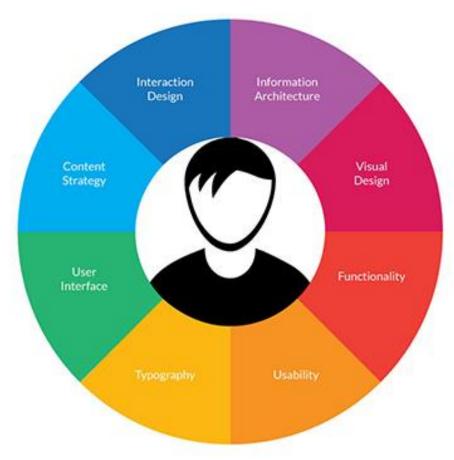


BPUB - 2013

- Vision was engaged to provide Website Redesign Services for Brownsville PUB
- > BPUB assembled two focus groups
- Clear disconnection between stakeholder group and focus groups
- More research needed?

What is User Experience (UX)?

It's a very BROAD concept




The Promise of UX

- Useful
- Usable
- Desirable



Let's Do More Research!







Strongly Agree		Neither Agree Nor Disagree		Strongly Disagree	
5	4	3	2	1	
5	4	3	2	1	
5	1	3	2	1	





Why do We Need a New Process?

We need to know the story in order to tell the story

Quantitative Research

- Analytics
- > Heat-maps

Qualitative Research

- Surveys
- User Testing
- Focus Groups

WHAT?






Mission of the New Process

- > Provide a great Experience for our User Base
- Help Municipalities Make Data-driven decisions
- Provide Actionable Insights
- > Build Trust by Educating our Clients
- Justify our Models with Data

Okay, so what is the NEW process?













Project Management



#1 Vision Collects Data for 3 Weeks







#2 Vision Develops Study

- > Basic Study (all projects include this study as of September '15)
 - Analytics
 - Stakeholder Survey
 - > Heat-maps

#2 Vision Develops Study

- Advanced Study
 - In-depth Analytics
 - Stakeholder Survey
 - Community Survey
 - > Heat-maps
 - User Testing
 - Deliver Usability Report



#3 Vision Identifies Tasks, Areas of Attention & Business Rules

> Build Information Architecture based on Study Discoveries



#4 Vision Meets with the Client

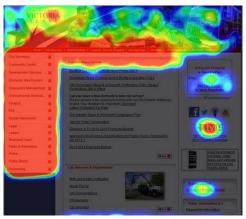
Study discoveries are presented during this meeting, its purpose is to create the IA as well as to discuss Graphic Design


City of Corona, CA – case study

Vision Presented the Advanced UX Package











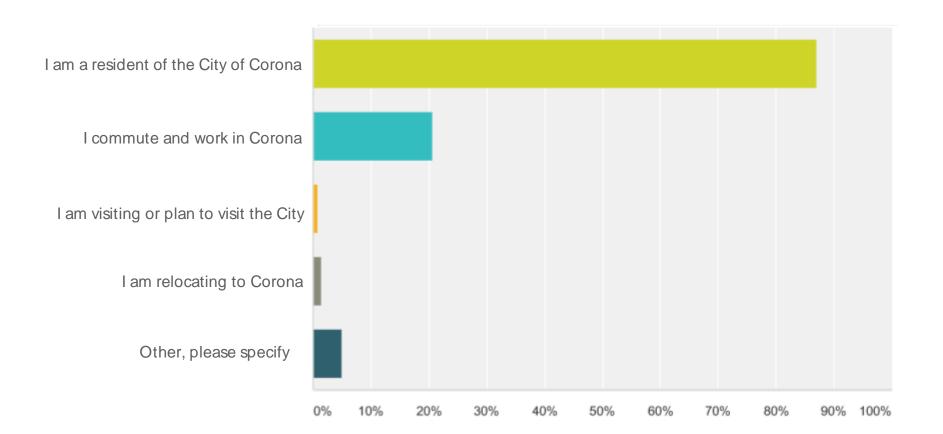


- Open from Jul 24 to Aug 10
- Statistical Significance
 - Minimum Confidence Level: 95%
 - > City Population: 159,000
 - Confidence Interval: 5
 - Sample Size Needed: 383

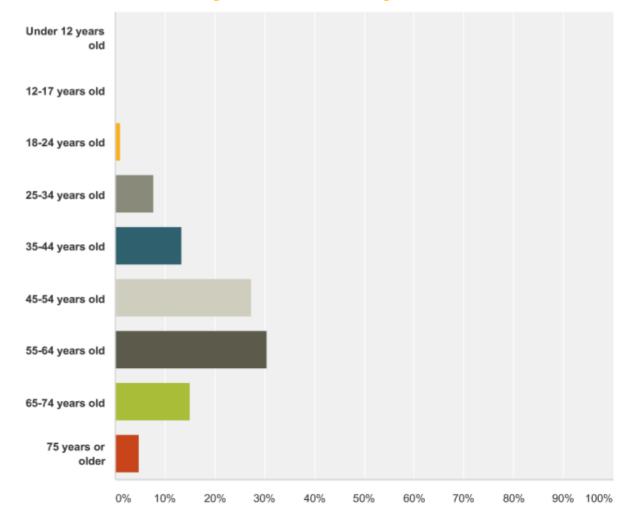
Total Number of Responses: 384

Confidence Interval: 5

Q1 Select all that describe you

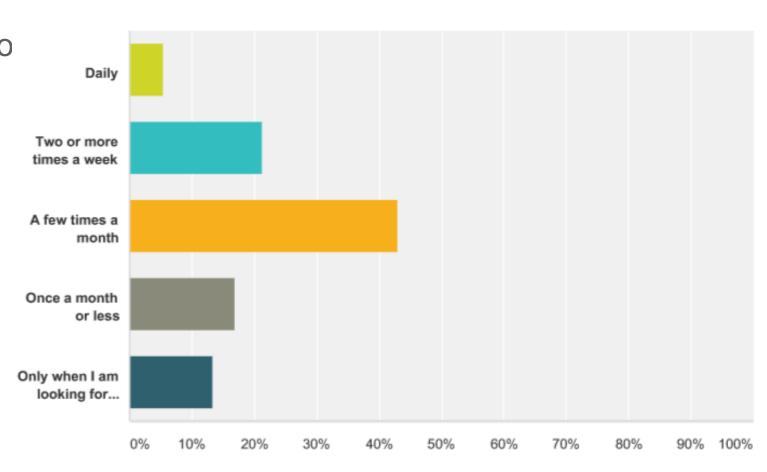


What is your age?

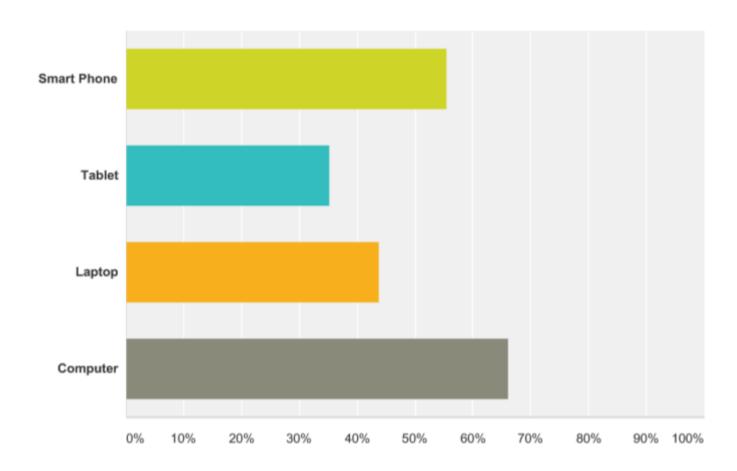




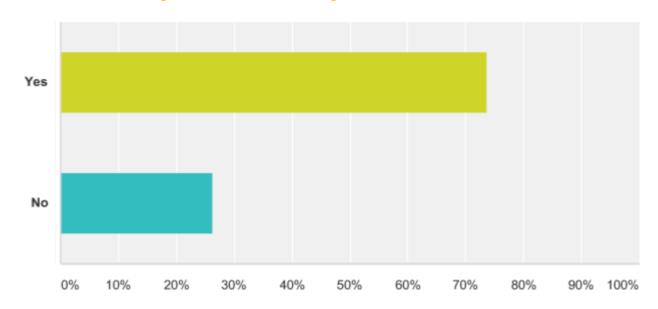
How often do you visit the City's website?



Devices used to visit the website




Was it easy to find the information you were looking for?



Most requested pages

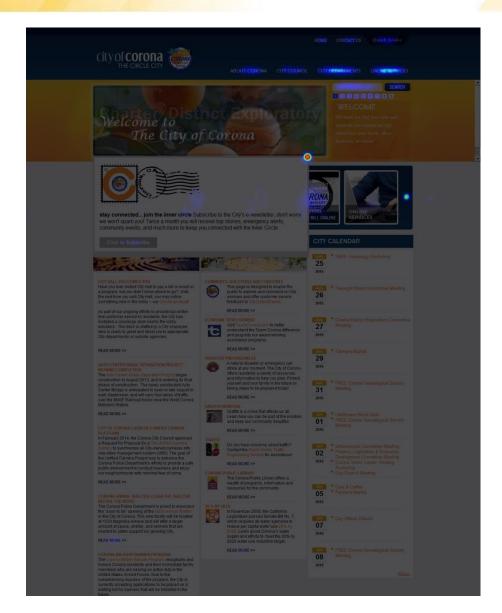
- Home
- Job Opportunities
- City Departments
- Online Services
- Police Department
- Contact Us
- Adoptable Animals
- > Human Resources
- Police Department Press Releases
- About Us

Hover Heat-map





Clicks Heat-map



User Testing

User Testing is a technique used in user-centered interaction design to evaluate a product by testing it on users





User Testing





Five Things we Have Learned from the new UX Process



#1 Search Field

This is the most used tool on any website – period!





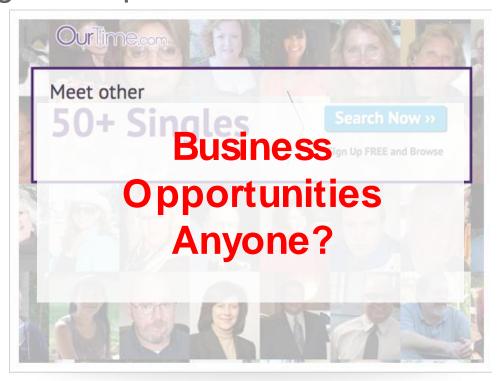


#2 Age Groups

Over 60% of Government Website Visitors Belong in Two Consecutive Age Groups

45 - 54

54 - 65



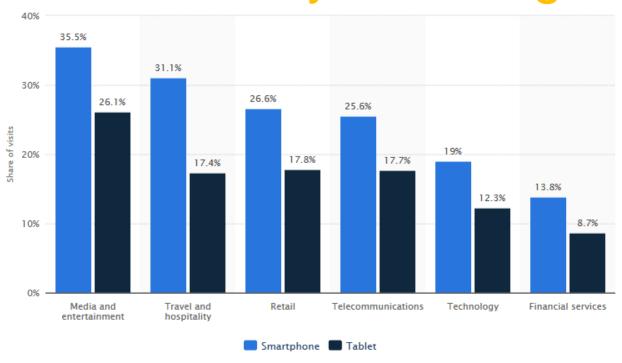


#3 Everybody is Looking for a Government Job!

In over 20 websites that have been analyzed, "Jobs" is at least the Top 3 Most Visited Page!



#4 Mobile is Trendy & Average



- > 35% of total visits originate from mobile devices
- > Over 90% of web pages are served to phones
- Around 7% of web pages are served to tablets



#5 Clients LOVE our Revamped

"The version process van mich smo the man Lould have predicted. Design for our committee can be complex. The justification that went into the "why" before we talked about the "what" made the case. The analytics beaumaps, research are what casy is a situation of the what " - the designs.

Ashley Downton

Communications Specialist City of Rancho Cordova, CA



Vision is Innovation!

We want to create better websites, but – What is a better website?



What else are we Currently Offering?

- Focus Groups
- A/B Testing



What's Next?

- Eye Tracking
- Testing During Design Phase
- Moderated Usability Studies
- > Biometrics Tests

- We need a User Testing Lab!



QUESTIONS?